



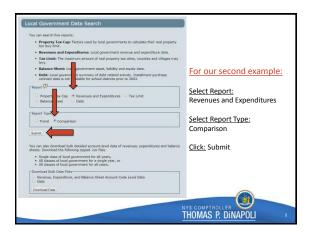
Trend Report for Town of Adams 2016 2 2015 2 2015 2 2014 2 20 ÷ R ues and Proceeds of Debt 🔳 AID 14L REVENUES . 292,687 28,203 8,027 28,751 7,412 315,120 29,543 7,969 680,583 661,648 648,587 619,973 297,556 210,629 130,095 138,794 601,530 634,123 356,239 102,561 ALE TAX • 2018 2 2515 2 2514 2 2.455.909 2.645.964 2.500.670 3.460 3.460 3.460 40.297 41.611 41.611 151.079 155.903 155.101 25 256 144 al. 516,549 451,025 337,210 453,853 302,877 414,228 123,048 116,058 106,108 114,429 106,824 114,318 891,799 1,057,052 801,866 060,200 074,607 227,849

Takeaways from report:


- This is your data.
- Figures are in aggregate for all funds. By clicking on the breakdown you will see this.
- Because of this, difficult to draw conclusions from this view.
- You can drill down to see specific code totals.
- Broad overview of operations and areas where money is raised and disbursed.

NYS COMPTROLLER THOMAS P. DINAPOLI

Open Book New York Office of the State Comptroller Thomas P. DiNapoli, State Comptrolle	er			you will see: Printer Friendly (PDF)
Trend Report for Town of Adams				Download to an Excel Spreadsheet
Revenues and Proceeds of Debt Total	2016 2,551,227	2015 2,607,086	2014 2,562,508	
CHARGES FOR SERVICES	215,069	213,619	257,713	These options will allow you to
Community Services Fees	1,700	847	1,595	
B2115 Planning Board Fees	800	100	575	make more user friendly
B2110 Zoning Fees Culture And Recreation Fees	900	747	1,020	reports (versions) for analysis
Economic Development Fees				
Education Fees				by your local government.
General Government Fees	3,479	2,974	3,936	., .
A1255 Clerk Fees	1,420	955	1,721	
A2544 Dog Licenses	2,059	1,999	2,215	These reports are simply what
A2530 Games Of Chance	-	20	-	
DB1289 Other General Departmental Income		-	-	you see on the webpage in the
Health Fees	-	-	-	a second and factors
Miscellaneous Fees Public Safety Fees	-	-	-	expanded form.
Fublic Salety Fees Sanitation Fees	-	-	-	
Sanitation rees Social Services Fees		-		
Transportation Fees		-		Please note, no analysis is
Utility Fors	209,890	209,798	252,182	
SW2140 Metered Water Sales	209,890	209,798	252,182	performed for you.
				THOMAS P. DINAPOLI









	Town of Actance € 2151,027 2151,027 243,043 492,043 492,047 292,87 292,87 292,87 400,89 400,89 100,046 700m of Actance € 2,455,990 101,079 23,460 40,987 101,079 24,459,900	Tom of 44400 € 1990 €	Takeaways from report: This is each respective municipality's data. Figures are in aggregate for all funds. By clicking on the breakdown you will see this. Because of this, difficult to draw conclusions from this view. You can drill down to see specific code totals. Broad overview of operations and areas where money is raised and disbursed.
E HEALTH COTHER USES PUBLIC SAFETY	451,025 - - 123,048	125,546 - - 48,017	*Again, please note the PDF and Excel options.
B SANTARON S SOCIAL SERVICES TRANSFORTATION D UTILITIES	114,426 891,789 363,200	410,197	NYS COMPTROLLER THOMAS P. DINAPOLI






Bulk Download Options:

- <u>Single Class of Government for All Years</u> This will create a zip file with an Excel spreadsheet for each year back to 1995 for the selected class.
- <u>All Classes of Government for a Single Year</u> This will create a zip file with
- one Excel spreadsheet for the selected year for each Class of Government. <u>All Classes of Government for All Years</u> – All of the above



w	n_all_years.zip	
a	1995_Town.csv Type: Microsoft Excel Comma Separated Values File	Date modified: 1/3/2018 12:47 AM Size: 31.7 MB → 2:42 MB
a	1996_Town.csv Type: Microsoft Excel Comma Separated Values File	Date modified: 1/3/2018 12:48 AM Size: 32.8 MB → 2:51 MB
a	1997_Town.csv Type: Microsoft Excel Comma Separated Values File	Date modified: 1/3/2018 12:49 AM Size: 31.7 MB → 2.44 MB
	1998_Town.csv Type: Microsoft Excel Comma Separated Values File	Date modified: 1/3/2018 12:50 AM Size: 31.8 MB → 2.45 MB
a	1999_Town.csv Type: Microsoft Excel Comma Separated Values File	Date modified: 1/3/2018 12:50 AM Size: 31.7 MB → 2.45 MB
a	2000_Town.csv Type: Microsoft Excel Comma Separated Values File	Date modified: 1/3/2018 12:51 AM Size: 33.0 MB + 2.60 MB







al	l classes years.z	ip			
	Name	Type	Modified	Size	Packed
	1995_City.csv	Microsoft Excel C	1/3/2018 12:47 AM	4,24	399,7
	1995_County.csv	Microsoft Excel C	1/3/2018 12:47 AM	6,20_	584.3
	1995_FireDistrict.csv	Microsoft Excel C	1/3/2018 12:47 AM	3.64_	192.5
	1995_SchoolDistrict.csv	Microsoft Excel C	1/3/2018 12:48 AM	43,4	3,214
	1995_Town.csv	Microsoft Excel C.,	1/3/2018 12:47 AM	33,3	2,544
	1995_Village.csv	Microsoft Excel C	1/3/2018 12:47 AM	18,0_	1,456
	1995_City.csv	Microsoft Excel C	1/3/2018 12:48 AM	4,39	410.3_
	1995_County.csv	Microsoft Excel C	1/3/2018 12:48 AM	6,36	595.D.
	1995_FireDistrict.csv	Microsoft Excel C	1/3/2018 12:48 AM	3.52	189.8
	1995_SchoolDistrict.csv	Microsoft Excel C	1/3/2018 12:48 AM	43,3	3,210,
	1995_Town.csv	Microsoft Excel C	1/3/2018 12:48 AM	34.3	2,639,
	1996_Village.csv	Microsoft Excel C_	1/3/2018 12:48 AM	18,4	1.495,
	1997_City.csv	Microsoft Excel C	1/3/2018 12:49 AM	4,10	389.9_
	1997 County.csv	Microsoft Excel C	1/3/2018 12:49 AM	5.99_	570.9_



