## SFY 2020-21 Annual Report of the Office of Unclaimed Funds

# Message from the Comptroller

Despite the many challenges we all faced last year, State Fiscal Year (SFY) 2020-21 was another productive year for the Office of Unclaimed Funds (OUF), which returned \$400 million to rightful owners.

The Office of the State Comptroller now oversees \$17 billion in unclaimed funds dating back to 1943 including \$988 million collected in receipts in SFY 2020-21.

OUF's efforts this past year included promoting greater compliance with the New York Abandoned Property Law and making it easier for owners to receive their lost money. Audit collections of \$144 million surpassed the previous record set in 2015, and \$72 million was returned to owners from audits and holder outreach, surpassing the previous record set last year.

Pre-paid debit cards provide a convenient way for owners to receive and use their unclaimed funds. Since inception of the prepaid debit card program last year, 39,241 cards have been issued to claimants instead of checks.

Reuniting owners with their lost money is one of the most gratifying aspects of my job as State Comptroller. Often people have forgotten about the funds, and they're always glad to get their refund. My staff and I will continue to work hard to improve service and help more individuals, businesses and nonprofits reclaim their lost money.

I urge all New Yorkers to visit the Unclaimed Funds page on our website at <u>www.osc.state.</u> <u>ny.us/unclaimed-funds</u> to check the database and see if we are holding money for you.

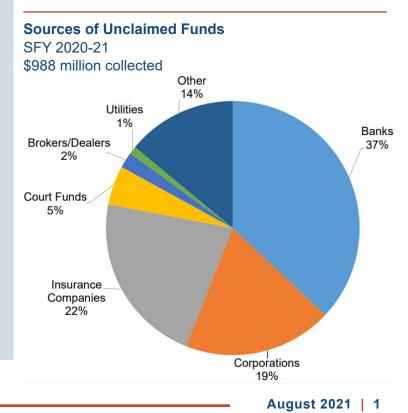
Thomas P. DiNapoli New York State Comptroller

### **Overview**

The New York State Comptroller's Office of Unclaimed Funds (OUF) implements the State's Abandoned Property Law (APL) by:

- Reuniting owners with their unclaimed funds;
- Ensuring banks, corporations, insurance companies and other entities remit to the State funds that are deemed abandoned under the law (usually after three years pass with no owner activity);
- Conducting audits to recover additional unclaimed funds;
- Increasing public awareness of unclaimed funds; and
- Protecting the assets and rights of owners until their funds are returned to them.

Most unclaimed funds are voluntarily reported to OUF, as required by law. Another significant portion is collected through audits of organizations which have failed to comply with reporting requirements. In State Fiscal Year (SFY) 2020-21, OUF collected \$988 million from the sources identified in the chart below.



### **Accomplishments**

#### Paid \$400 Million to Claimants

In SFY 2020-21, OUF returned \$400 million to rightful owners. New York State has historically been a leader among all the states in returning funds to the proper hands.

#### **Collected \$988 Million in Receipts**

OUF collected \$988 million in unclaimed funds to be held by the Comptroller in trust for their rightful owners, including \$978 million in cash receipts and \$10 million from sales of abandoned securities such as stocks, bonds and mutual funds.

#### **Continued Voluntary Compliance Program**

Last year, 193 companies participated in OUF's Voluntary Compliance Program, resulting in the reporting of \$73 million in unclaimed funds that could potentially have remained dormant.

#### **Conducted Audits**

During the past year, OUF identified nearly \$216 million in unclaimed funds as a result of audits. A total of \$144.2 million was collected and an additional \$71.6 million was returned to owners as a result of the audits along with holder outreach. A total of 143 audit reports were issued.

#### **Transferred \$572 Million to General Fund**

Each year, unclaimed funds receipts are used, in the first instance, to pay claims and offset OUF's operational costs. The remaining receipts are transferred to the General Fund to support State programs and operations. In SFY 2020-21, \$572 million was transferred to the General Fund. The Comptroller acts as custodian for unclaimed funds even after they are turned over to the General Fund. This practice does not prevent rightful owners from claiming their funds at any time.

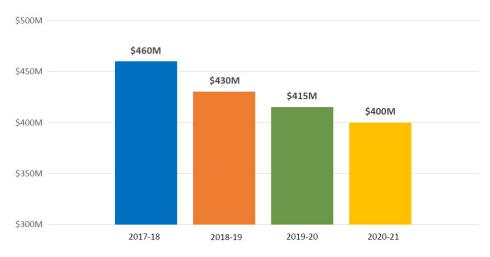
#### **Continued Pre-paid Debit Cards**

Since launching in 2020, OUF has issued 39,241 pre-paid debit cards to claimants instead of checks. Refunds are electronically loaded to the card and are available immediately for deposits, purchases, and/or payments online, by phone, in stores or by mail. The cards provide quick and easy access to funds.

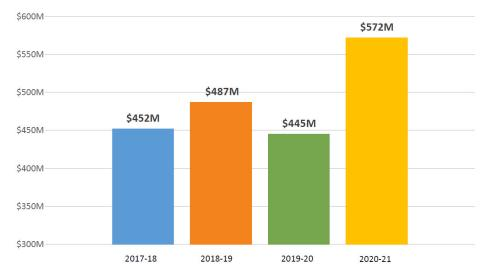
#### **Expanded Outreach Mailing Campaign**

Last year, OUF mailed 118,641 letters to newly reported owners of unclaimed funds. More than \$10.7 million was returned to owners through this expanded outreach effort last year, making a total of \$38.6 million returned since the campaign started in 2018.

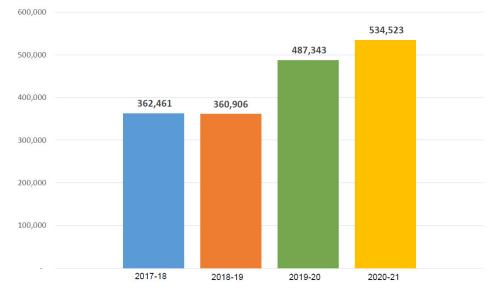
#### Claims Paid - SFYs 2017-18 to 2020-21



#### Transfers from OUF to the General Fund – SFYs 2017-18 to -2020-21



#### Number of Claims Submitted Online – SYFs 2017-18 to 2020-21



### **Highlights**

- The current value of all unclaimed funds held by the Comptroller is \$17 billion, in 44 million accounts.
- In SFY 2020-21, \$400 million was returned to rightful owners.
- Despite the challenges of SFY 2020-21, OUF processed an average of 2,000 claims and \$1.5 million in refunds each business day.
- The largest claim ever paid to an individual was \$5.2 million from lost stock.
- The largest unclaimed account is \$8 million for an estate.
- 70 percent of payments are less than \$100.
- 85 percent of claims are generated online.
- The OUF website receives more than 10 million visitors each year.

#### Contact

Office of the New York State Comptroller 110 State Street Albany, New York 12236 (518) 474-4040 www.osc.state.ny.us

#### Prepared by the Office of Unclaimed Funds

### f 🎔 🖸

Like us on **Facebook** at facebook.com/nyscomptroller Follow us on **Twitter** @nyscomptroller Follow us on **Instagram** @nys.comptroller

#### August 2021 | 3

### Unclaimed Funds Paid by County and Region SFY 2020-21



County	Number of Accounts	Total Value		
ADIRONDACKS				
Clinton	576	\$	748,442	
Essex	217	\$	213,538	
Franklin	391	\$	195,317	
Fulton	446	\$	302,320	
Hamilton	34	\$	3,127	
Herkimer	444	\$	222,839	
Lewis	126	\$	27,617	
Warren	691	\$	460,539	
Washington	478	\$	143,722	
Total	3,403	\$	2,317,462	
CAPITAL-SARATOGA				
Albany	4,851	\$	7,184,796	
Rensselaer	2,337	\$	1,006,769	
Saratoga	3,137	\$	1,390,033	
Schenectady	2,329	\$	871,663	
Total	12,654	\$	10,453,261	
CATSKILLS				
Delaware	338	\$	289,293	
Greene	496	\$	247,204	
Sullivan	972	\$	637,959	
Ulster	2,469	\$	1,651,670	
Total	4,275	\$	2,826,127	
CENTRAL LEATHERSTOCKING				
Broome	2,291	\$	1,537,701	
Chenango	383	\$	113,504	
Madison	528	\$	227,955	
Montgomery	536	\$	331,318	
Oneida	2,186	\$	1,215,572	
Otsego	442	\$	653,665	
Schoharie	254	\$	366,989	
Total	6,620	\$	4,446,703	
CHAUTAUQUA-ALLEGHENY				
Allegany	254	\$	83,447	
Cattaraugus	487	\$	296,301	
Chautauqua	835	\$	479,186	
Total	1,576	\$	858,935	

	Number of			
County	Accounts	Total Value		
FINGER LAKES				
Cayuga	648	\$ 263,101		
Chemung	677	\$ 336,314		
Cortland	344	\$ 133,248		
Livingston	533	\$ 203,543		
Monroe	8,601	\$ 5,203,256		
Onondaga	4,801	\$ 6,751,443		
Ontario	1,068	\$ 943,840		
Schuyler	142	\$ 111,081		
Seneca	216	\$ 43,108		
Steuben	750	\$ 327,094		
Tioga	368	\$ 217,483		
Tompkins	771	\$ 395,215		
Wayne	842	\$ 254,210		
Yates	155	\$ 36,347		
Total	19,916	\$ 15,219,285		
HUDSON VALLEY				
Columbia	749	\$ 341,824		
Dutchess	5,045	\$ 3,812,039		
Orange	5,979	\$ 3,278,238		
Putnam	1,845	\$ 1,774,743		
Rockland	4,984	\$ 3,105,770		
Westchester	16,271	\$ 26,271,495		
Total	34,873	\$ 38,584,109		
LONG ISLAND				
Nassau	33,388	\$ 46,338,684		
Suffolk	24,785	\$ 18,305,730		
Total	58,173	\$ 64,644,414		
NIAGARA FRONTIER				
Erie	11,048	\$ 11,280,029		
Genesee	454	\$ 167,772		
Niagara	2,080	\$ 1,020,508		
Orleans	337	\$ 107,807		
Wyoming	252	\$ 238,233		
Total	14,171	\$ 12,814,350		
NEW YORK CITY		• 12,011,000		
Bronx	14,886	\$ 8,679,962		
Kings	31,618	\$ 26,674,470		
New York	26,859	\$ 51,413,659		
Queens	28,378	\$ 22,756,603		
Richmond	6,593	\$ 6,929,406		
Total	108,334	\$ 116,454,099		
THOUSAND ISLANDS-SEAWAY				
Jefferson	618	\$ 488,618		
Oswego	956	\$ 276,348		
Saint Lawrence	531	\$ 122,794		
Total	2,105	\$ 122,794 \$ 887,760		
TOTAL	266,100	\$ 269,506,505		
	200,100	φ 203,500,505		

Note: this table reflects only funds paid to New York State residents.